




PRODUCT CATALOGUE

Modular Collection

HAN

The NAVE Modular collection is designed to be scaled to any project. Taking material and upholstery details from the extensive NAVE collection to build a new family of products for the ABW environment. Designed exclusively for Stylecraft furniture. The NAVE Modular collection is complemented by the NAVE Armchair, Lounges, Tables, Shelves and Stools.











NAVE MODULAR COLLECTION





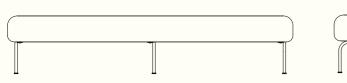


NAVE Ottoman Large









The NAVE Large Ottoman features a generous upholstered

stitching with the unique NAVE upholstery corner details.

The extensive NAVE Modular collection is complemented by a range of accessories including bolster back rests,

seat base with commercial grade foam. Twin needle

resting table, writing table, power supply and custom



powder coat finishes.

DIMENSIONS

2200mm W / 650mm D / 450mm H

FRAME

Black

Texture



Manor

Red Matt





Deep Ocean Texture

Paper Bark TextureWoodland Grey Texture

ACCESSORIES



C R

Australia / New Zealand Socket FABRIC

TUFF-PD Charger NAVE Writing USB A / USB C Table



Custom Upholstery


NAVE COLLECTION - MARCH 2024 CODE: NA_OT_LG

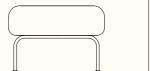
NAVE Ottoman Medium













DETAILS

The NAVE Medium Ottoman features a generous upholstered seat base with commercial grade foam. Twin needle stitching with the unique NAVE upholstery corner details. The extensive NAVE Modular collection is complemented by a range of accessories including bolster back rests, resting table, writing table, power supply and custom powder coat finishes.

DIMENSIONS

1800mm W / 650mm D / 450mm H

FRAME

Black

Texture



Manor

Red Matt







Paper Bark TextureWoodland Grey Texture

ACCESSORIES





Australia / New Zealand Socket FABRIC

TUFF-PD Charger NAVE Writing USB A / USB C Table





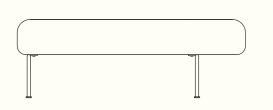
NAVE COLLECTION - MARCH 2024 CODE: NA_OT_MD

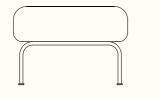
NAVE Ottoman D-End













DETAILS

The NAVE D-End Ottoman features a generous upholstered seat base with commercial grade foam. Twin needle stitching with the unique NAVE upholstery corner details. The extensive NAVE Modular collection is complemented by a range of accessories including bolster back rests, resting table, writing table, power supply and custom powder coat finishes.

DIMENSIONS

1300mm W / 650mm D / 450mm H

FRAME

Black

Texture



Manor

Red Matt







Paper Bark TextureWoodland Grey Texture

ACCESSORIES





raer

Australia / New Zealand Socket FABRIC TUFF-PD Charger NAVE Writing USB A / USB C Table





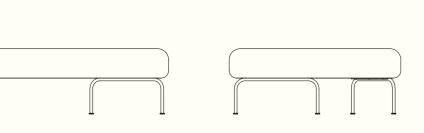
NAVE COLLECTION - MARCH 2024 CODE: NA_OT_DE


NAVE Ottoman 60°











DETAILS

The NAVE 60° Ottoman features a generous upholstered seat base with commercial grade foam. Twin needle stitching with the unique NAVE upholstery corner details. The extensive NAVE Modular collection is complemented by a range of accessories including bolster back rests, resting table, writing table, power supply and custom powder coat finishes.

DIMENSIONS

1500mm W / 1200mm D / 450mm H

FRAME

Black

Texture



Manor

Red Matt

Deep Ocean

Texture





Paper Bark TextureWoodland Grey Texture

ACCESSORIES




C se

Australia / New Zealand Socket FABRIC

TUFF-PD Charger NAVE Writing USB A / USB C Table



NAVE COLLECTION - MARCH 2024 CODE: NA_OT_60

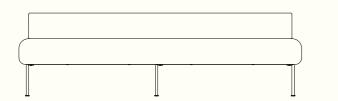


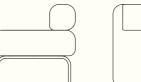
NAVE Ottoman Large with Low Full Bolster














DETAILS

The NAVE Large Ottoman features a generous upholstered seat base with commercial grade foam. Twin needle stitching with the unique NAVE upholstery corner details. The extensive NAVE Modular collection is complemented by a range of accessories including bolster back rests, resting table, writing table, power supply and custom powder coat finishes.

DIMENSIONS

2200mm W / 650mm D / 650mm H / 450mm S

FRAME

Black

Texture



Manor

Red Matt







Texture

Paper Bark TextureWoodland Grey Texture

ACCESSORIES





Australia / New Zealand Socket FABRIC

TUFF-PD Charger USB A / USB C

NAVE Writing Table





18

NAVE COLLECTION - MARCH 2024 CODE: NA_OT_LG_FB


NAVE Ottoman Large with Low Half Bolster











DETAILS

The NAVE Large Ottoman features a generous upholstered seat base with commercial grade foam. Twin needle stitching with the unique NAVE upholstery corner details. The extensive NAVE Modular collection is complemented by a range of accessories including bolster back rests, resting table, writing table, power supply and custom powder coat finishes.

DIMENSIONS

2200mm W / 650mm D / 650mm H / 450mm S

FRAME

Black

Texture



Manor

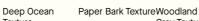
Red Matt



Texture







Grey Texture

ACCESSORIES







Australia / New Zealand Socket

TUFF-PD Charger NAVE Writing USB A / USB C Table

FABRIC





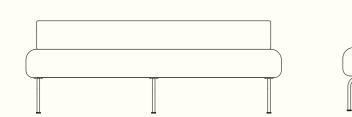
NAVE COLLECTION - MARCH 2024 CODE: NA_OT_LG_HB

NAVE Ottoman Medium with Low Full Bolster











DETAILS

The NAVE Medium Ottoman features a generous upholstered seat base with commercial grade foam. Twin needle stitching with the unique NAVE upholstery corner details. The extensive NAVE Modular collection is complemented by a range of accessories including bolster back rests, resting table, writing table, power supply and custom powder coat finishes.

DIMENSIONS

1800mm W / 650mm D / 650mm H / 450mm S

FRAME

Black

Texture

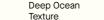


Manor

Red Matt







Paper Bark TextureWoodland Grey Texture

ACCESSORIES





Australia / New Zealand Socket FABRIC

TUFF-PD Charger USB A / USB C

NAVE Writing Table







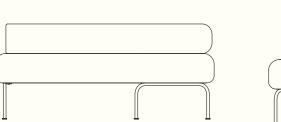
NAVE COLLECTION - MARCH 2024 CODE: NA_OT_MD_FB

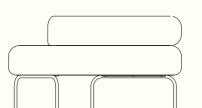
NAVE Ottoman 60° with Low Full Bolster

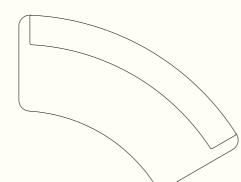












DETAILS

The NAVE 60° Ottoman features a generous upholstered seat base with commercial grade foam. Twin needle stitching with the unique NAVE upholstery corner details. The extensive NAVE Modular collection is complemented by a range of accessories including bolster back rests, resting table, writing table, power supply and custom powder coat finishes.

DIMENSIONS

1500mm W / 1200mm D / 650mm H / 450mm S

FRAME

Black

Texture



Manor

Red Matt







Deep Ocean Texture

Paper Bark TextureWoodland Grey Texture

ACCESSORIES



TUFF-PD Charger

USB A / USB C

Australia / New Zealand Socket FABRIC

NAVE Writing Table






NAVE COLLECTION - MARCH 2024 CODE: NA_OT_60_FB



MUDULAR

NAVE Ottoman with High Bolster





ACCESSORIES




Australia / New Zealand Socket FABRIC

nd TUFF-PD Charger USB A / USB C NAVE Writing Table



Custom Upholstery


NAVE COLLECTION - MARCH 2024

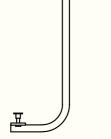


NAVE Ottoman Writing Table











DETAILS

The NAVE Writing Table complements the full seating collection as a flexible accessory. Designed to be attached anywhere on the Ottoman family introducing a surface to connect with others. Available in solid timber and various powder coat finishes.

DIMENSIONS

390mm W / 300mm D / 405mm H / 610mm T

TIMBER TOP



NAVE COLLECTION - MARCH 2024



NAVE Side Table Square





DETAILS

The NAVE Square Side Table complements the full seating collection as a flexible accessory. Designed to be placed throughout the ottoman family, creating a functional surface and visual break from the upholstered elements. Available in solid timber and various powder coat finishes.

DIMENSIONS

650mm W / 650mm D / 350mm H

TIMBER TOP



NAVE COLLECTION - MARCH 2024 CODE: NA_ST_SQ

NAVE Side Table 90°





DETAILS

The NAVE 90° Side Table complements the full seating collection as a flexible accessory. Designed to be placed throughout the ottoman family. The ninety degree angle adds modularity to the collection creating a functional surface and visual break from the upholstered elements. Available in solid timber and various powder coat finishes.

DIMENSIONS

650mm W / 650mm D / 350mm H


TIMBER TOP



NAVE COLLECTION - MARCH 2024 CODE: NA_ST_90

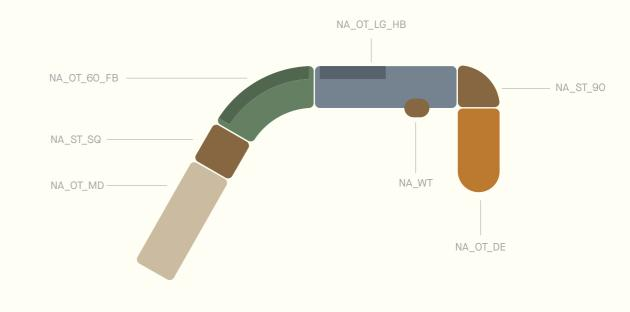
NAVE Modular Configurations

NAVE OTTOMAN CONFIGURATION PACKAGE



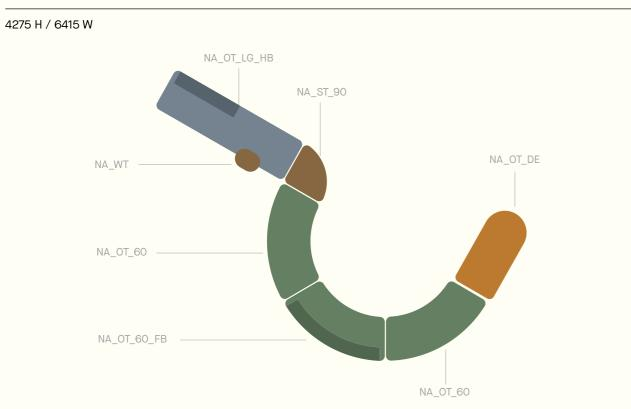
CONFIGURATION - A

3325 H / 5650 W

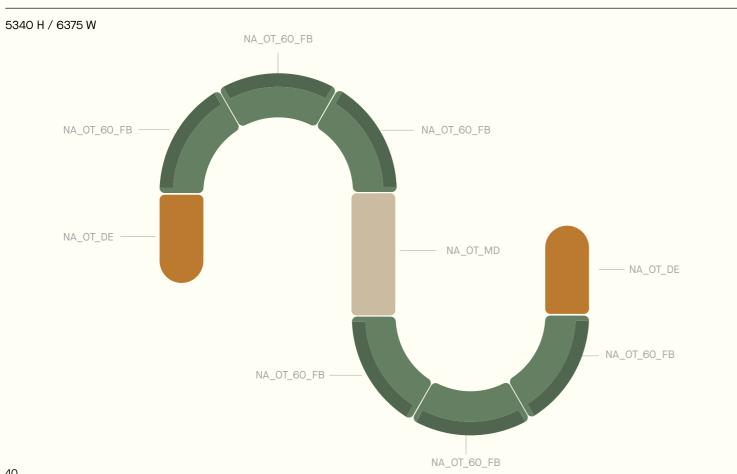


NAVE Modular Configurations


CONFIGURATION - B



CONFIGURATION - D

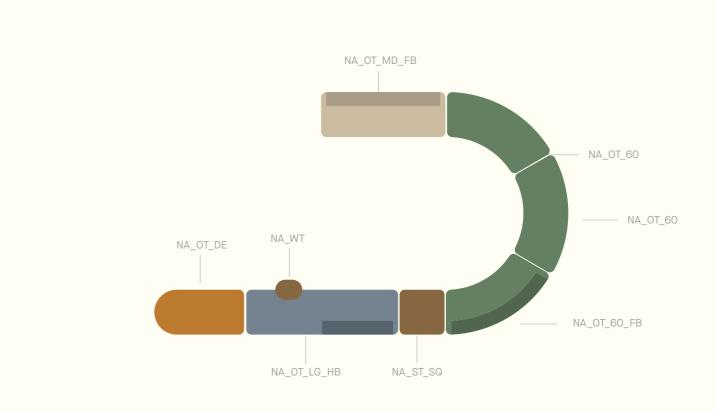


CONFIGURATION - C



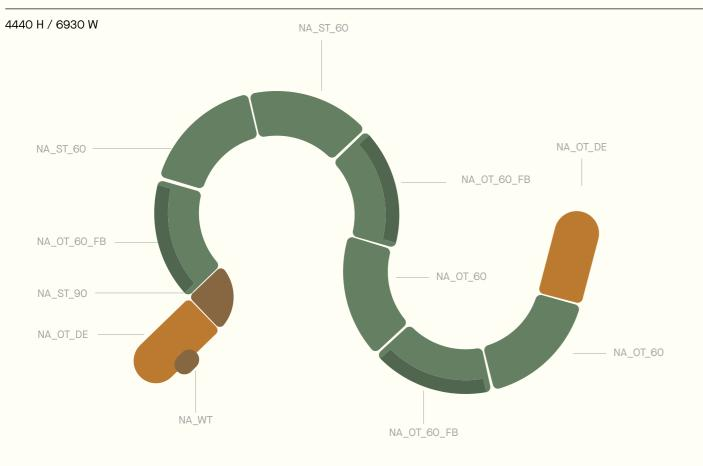
CONFIGURATION - E

3515 H / 6370 W



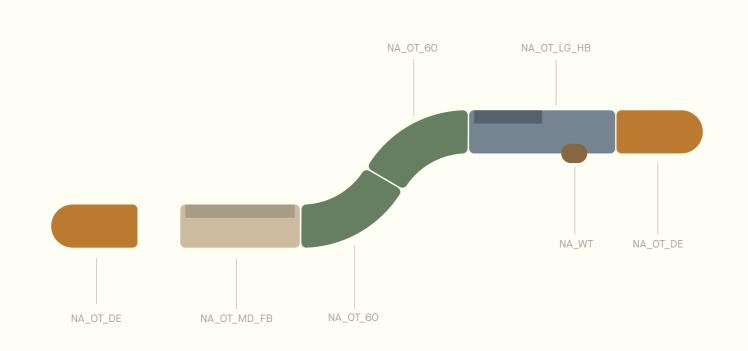
NAVE Modular Configurations

CONFIGURATION - F

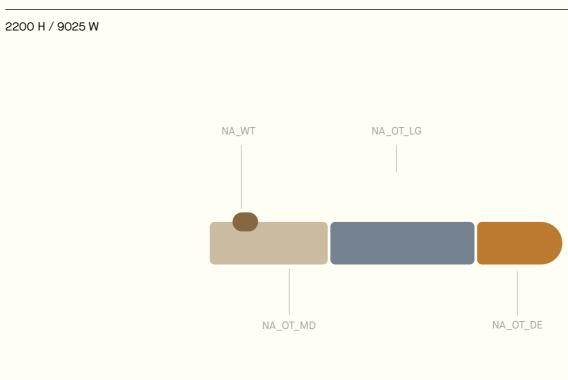


CONFIGURATION - H

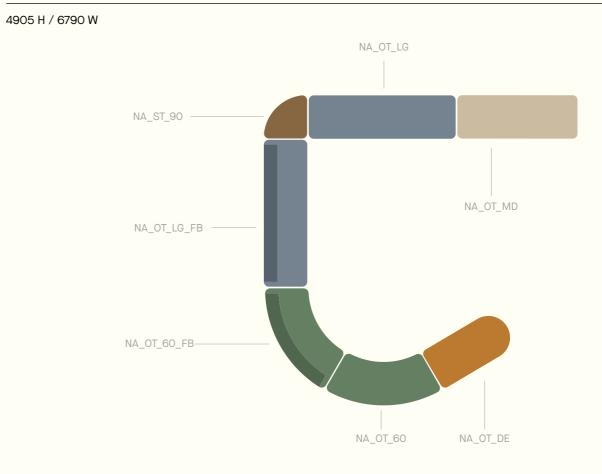
2070 H / 9820 W



CONFIGURATION - G



CONFIGURATION - I



NAVE Collection

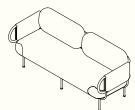
NAVE SINGLE ARMCHAIR

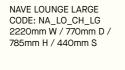
NAVE SINGLE ARMCHAIR CODE: NA_SI_CH 775mm W / 770mm D / 785mm H / 440mm S

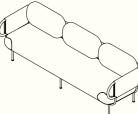


NAVE LOUNGES

NAVE LOUNGE MEDIUM CODE: NA_LO_CH_MD 1820mm W / 770mm D / 785mm H / 440mm S







NAVE STOOLS

NAVE STOOL 450H CODE: NA_SL_450 360mm W / 340mm D / 450mm H

NAVE STOOL 650H CODE: NA_SL_650 375mm W / 380mm D /



NAVE STOOL 750H CODE: NA_SL_750 405mm W / 405mm D / 750mm

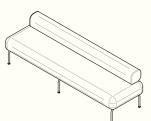


NAVE MODULAR OTTOMAN BOLSTERS

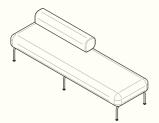
NAVE OTTOMAN MEDIUM LOW BOLSTER FULL CODE: NA_OT_MD_FB 1800mm W / 650mm D / 650mm H / 450mm S



NAVE OTTOMAN LARGE LOW BOLSTER FULL CODE: NA_OT_LG_FB 2200mm W / 650mm D / 650mm H / 450mm S



NAVE OTTOMAN LARGE LOW BOLSTER HALF CODE: NA_OT_LG_HB 2200mm W / 650mm D / 650mm H / 450mm S

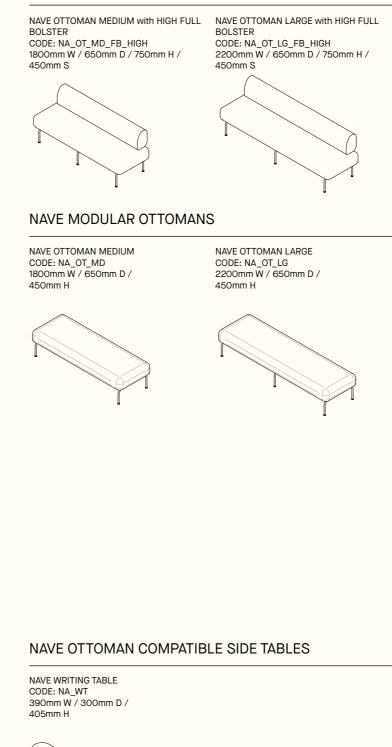


NAVE OTTOMAN 60° LOW BOLSTER FULL CODE: NA_OT_60_FB

1500mm W / 1200mm D / 650mm H / 450mm D



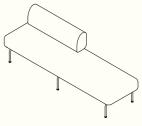
NAVE MODULAR OTTOMAN BOLSTERS





NAVE OTTOMAN LARGE with HIGH HALF BOLSTER CODE: NA_OT_LG_HB_HIGH

2200mm W / 650mm D / 750mm H / 450mm S



NAVE OTTOMAN 60° with HIGH FULL BOLSTER CODE: NA_OT_60_FB_HIGH 1500mm W / 1200mm D / 750mm H / 450mm S



NAVE OTTOMAN D-END CODE: NA_OT_DE 1300mm W / 650mm D / 450mm H



NAVE OTTOMAN 60° CODE: NA_OT_60 1500mm W / 1200mm D / 450mm H



NAVE Collection

NAVE OTTOMAN SIDE TABLES

NAVE OTTOMAN SIDE TABLE SQUARE CODE: NA_ST_SQ 650mm W / 650mm D / 350mm H

NAVE OTTOMAN SIDE TABLE 90° CODE: NA_ST_90 650mm W / 650mm D / 350mm H





NAVE SIDE TABLES

NAVE SIDE TABLE OVAL CODE: NA_ST_OV 510mm W / 320mm D / 500mm H

NAVE SIDE TABLE ROUND CODE: NA_ST_RD 500mm W / 500mm D / 500mm H



NAVE SHELVES

NAVE SHELVES MEDIUM 3 CODE: NA_SH_MD_3 1130mm W / 350mm D / 965mm H





NAVE SHELVES LARGE 3 CODE: NA_SH_LG_3 1830mm W / 350mm D / 965mm H



NAVE SHELVES LARGE 5 CODE: NA_SH_LG_5 1830mm W / 350mm D / 1760mm H



MATERIAL

Upholstered Seating	
NAVE Frame	Upholstery and Foam
Made from furniture grade ERW steel tube. Rolled and hand welded to form a sturdy frame for the upholstery. Powder coated with tap in nylon foot glide.	Sculpted from commercial-gr polyurethane foam. Creating base that is comfortable and withstand long term use. Des to be upholstered in different and leather.
Stools	
Legs	Seat options
Made from furniture grade ERW steel tube. Tap in Nylon glides.	Machined Solid Timber, Shee Upholstered fabric / commer
Side Tables – Modular Ottoman Collection	
Торѕ	Frame
Available in Solid timber and laminate. Attached by bolt-on supports fixed to the underside of the frame.	Made from furniture grade EF tube. Multiple powder coated available.
Side Tables – Free Standing	
Frame	
Made from furniture grade ERW steel tube. Sheet steel top. Multiple powder coated finishes are available.	
Shelves	
Frame	
Made from furniture grade ERW steel tube. The shelf trays are folded mild steel sheets. Multiple powder coated finishes are available. Tap in Nylon glides.	
MODULAR POWER	

TUFF power module. 10amp GPO with option USB + USBC.

Fixed to underside of any NAVE seating product.



Australia / New Zealand Socket

TUFF-PD Charger USB A / USB C

rade a seat l can signed t fabrics

Accessories

et steel. rcial foam. 3mm Leather strap fixed to underside of stool top.


RW steel ed finishes are

AVAILABLE EXCLUSIVELY

stylecraft[●]

stylecrafthome

MADE IN AUSTRALIA. 8 WEEK LEAD TIME. **5 YEAR STRUCTURAL WARRANTY.**





DESIGNED BY SKEEHAN STUDIO SKEEHAN.COM.AU

@HANFURNITURESTUDIO HELLO@HANFURNITURE.COM.AU

02 6230 3637 9/285 CANBERRA AVE, FYSHWI<u>CK ACT 2609</u>

HANFURNITURE.COM.AU